Annual Drinking Water Quality Report

MD0130007

LUTHERAN VILLAGE AT MILLER'S GRANT

Annual Water Quality Report for the period of January 1 to December 31, 2022	For more information regarding this report contact:
This report is intended to provide you with important information about your drinking water and the efforts made by the water system to provide safe	NameBrian Lutz
drinking water.	Phone410-696-6700
LUTHERAN VILLAGE AT MILLER'S GRANT is Purchased Surface Water	Este informe contiene información muy importante sobre el agua que usted bebe. Tradúzcalo ó hable con alguien que lo entienda bien.

Sources of Drinking Water

The sources of drinking water (both tap water and bottled water) include rivers, lakes, streams, ponds, reservoirs, springs, and wells. As water travels over the surface of the land or through the ground, it dissolves naturally-occurring minerals and, in some cases, radioactive material, and can pick up substances resulting from the presence of animals or from human activity.

Drinking water, including bottled water, may reasonably be expected to contain at least small amounts of some contaminants. The presence of contaminants does not necessarily indicate that water poses a health risk. More information about contaminants and potential health effects can be obtained by calling the EPAs Safe Drinking Water Hotline at (800) 426-4791.

Contaminants that may be present in source water include:

- Microbial contaminants, such as viruses and bacteria, which may come from sewage treatment plants, septic systems, agricultural livestock operations, and wildlife.
- Inorganic contaminants, such as salts and metals, which can be naturally-occurring or result from urban storm water runoff, industrial or domestic wastewater discharges, oil and gas production, mining, or farming.
- Pesticides and herbicides, which may come from a variety of sources such as agriculture, urban storm water runoff, and residential uses.
- Organic chemical contaminants, including synthetic and volatile organic chemicals, which are by-products of industrial processes and petroleum production, and can also come from gas stations, urban storm water runoff, and septic systems.

3

- Radioactive contaminants, which can be naturally-occurring or be the result of oil and gas production and mining activities.

In order to ensure that tap water is safe to drink, EPA prescribes regulations which limit the amount of certain contaminants in water provided by public water systems. FDA regulations establish limits for contaminants in bottled water which must provide the same protection for public health.

Some people may be more vulnerable to contaminants in drinking water than the general population.

Immuno-compromised persons such as persons with cancer undergoing chemotherapy, persons who have undergone organ transplants, people with HIV/AIDS or other immune system disorders, some elderly and infants can be particularly at risk from infections. These people should seek advice about drinking water from their health care providers. EPA/CDC guidelines on appropriate means to lessen the risk of infection by Cryptosporidium and other microbial contaminants are available from the Safe Drinking Water Hotline (800-426-4791).

If present, elevated levels of lead can cause serious health problems, especially for pregnant women and young children. Lead in drinking water is primarily from materials and components associated with service lines and home plumbing. We are responsible for providing high quality drinking water, but we cannot control the variety of materials used in plumbing components. When your water has been sitting for several hours, you can minimize the potential for lead exposure by flushing your tap for 30 seconds to 2 minutes before using water for drinking or cooking. If you are concerned about lead in your water, you may wish to have your water tested. Information on lead in drinking water, testing methods, and steps you can take to minimize exposure is available from the Safe Drinking Water Hotline or at http://www.epa.gov/safewater/lead.

Source Water Information

SWA = Source Water Assessment

Source Water Name Type of Water Report Status Location

2022 Regulated Contaminants Detected

Lead and Copper

Definitions:

Action Level Goal (ALG): The level of a contaminant in drinking water below which there is no known or expected risk to health. ALGs allow for a margin of safety.

Action Level: The concentration of a contaminant which, if exceeded, triggers treatment or other requirements which a water system must follow.

Lead and Copper	Date Sampled	MCLG	Action Level (AL)	90th Percentile	# Sites Over AL	Units	Lead and Copper	Likely Source of Contamination
Copper	06/20/2019	1.3	1.3	0.063	0	ppm		Erosion of natural deposits; Leaching from wood preservatives; Corrosion of household plumbing systems.

Water Quality Test Results

Definitions: The following tables contain scientific terms and measures, some of which may require explanation.

Avg: Regulatory compliance with some MCLs are based on running annual average of monthly samples.

Maximum Contaminant Level or MCL: The highest level of a contaminant that is allowed in drinking water. MCLs are set as close to the MCLGs as feasible using the best available treatment

technology.

Level 1 Assessment: A Level 1 assessment is a study of the water system to identify potential problems and determine (if possible) why total coliform bacteria have been

found in our water system.

Maximum Contaminant Level Goal or MCLG: The level of a contaminant in drinking water below which there is no known or expected risk to health. MCLGs allow for a margin of safety.

Level 2 Assessment: A Level 2 assessment is a very detailed study of the water system to identify potential problems and determine (if possible) why an E. coli MCL violation

has occurred and/or why total coliform bacteria have been found in our water system on multiple occasions.

Maximum residual disinfectant level or MRDL: The highest level of a disinfectant allowed in drinking water. There is convincing evidence that addition of a disinfectant is necessary for control of

microbial contaminants.

Maximum residual disinfectant level goal or MRDLG: The level of a drinking water disinfectant below which there is no known or expected risk to health. MRDLGs do not reflect the benefits of the use of

disinfectants to control microbial contaminants.

na: not applicable.

mrem: millirems per year (a measure of radiation absorbed by the body)

ppb: micrograms per liter or parts per billion - or one ounce in 7,350,000 gallons of water.

ppm: milligrams per liter or parts per million - or one ounce in 7,350 gallons of water.

Water Quality Test Results

Treatment Technique or TT:

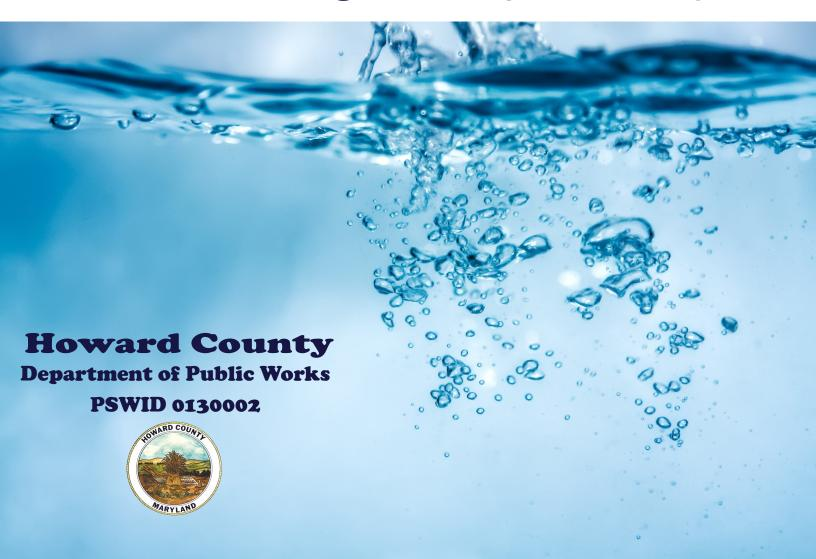
A required process intended to reduce the level of a contaminant in drinking water.

Regulated Contaminants

Disinfectants and Disinfection By-Products	Collection Date	Highest Level Detected	Range of Levels Detected	MCLG	MCL	Units	Violation	Likely Source of Contamination
Haloacetic Acids (HAA5)	2022	48	36.2 - 48.2	No goal for the total	60	ppb	N	By-product of drinking water disinfection.
Total Trihalomethanes (TTHM)	2022	57	46.2 - 56.7	No goal for the total	80	ppb	N	By-product of drinking water disinfection.

2023

Annual Drinking Water Quality Report



Message from the County Executive



Calvin Ball Howard County Executive



Howard County Drinking Water

Clean, safe water is extremely important and should not be taken for granted. Howard County and the Bureau of Utilities remain diligent and adamant about protecting the reliability and quality of our water. When you go to the tap, it should work and you should feel confident that it is healthy for your family.

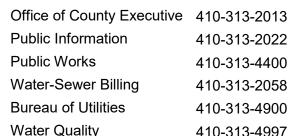
We issue this Consumer Confidence Report to provide detailed data and information about the quality of the water, where it comes from, and our efforts to ensure that it meets and exceeds environmental standards. We hope you will take the time to learn the facts and trust in our efforts to provide a vital resource for all - water.

None of this would be possible without our dedicated staff. Whether they are monitoring a water facility or fixing a broken pipe in the street, they are there to ensure uninterrupted service at any time, in any conditions. Thanks to them the faucet, shower or washing machine has water every time, every day, every load.

Sincerely,



Contacts









Websites



410-313-4997

Howard County......https://www.howardcountymd.gov/

EPA......https://www.epa.gov/ground-water-and-drinking-water

Maryland Department...... https://mde.maryland.gov/programs/water/tmdl/waterqualitystandards/ of the Environment pages/index.aspx

Water is Life

Howard County is pleased to present to you this year's Water Quality Report. This report is designed to inform you about the quality water and services we deliver to you every day. Our constant goal is to provide you with a safe and dependable supply of drinking water. We

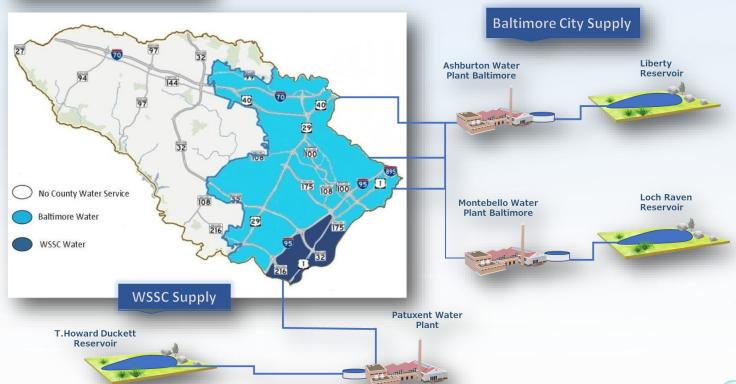


want you to understand the efforts our water suppliers make to continually improve the water treatment process and protect our water resources. Our water sources are surface water from the Liberty Reservoir on the North Branch of the Patapsco River and the Loch Raven Reservoir on the mainstream of the Gunpowder Falls River, both purchased from Baltimore City, and surface water from the Patuxent River purchased from the Washington Suburban Sanitary Commission (WSSC).

Where Your Water Comes From

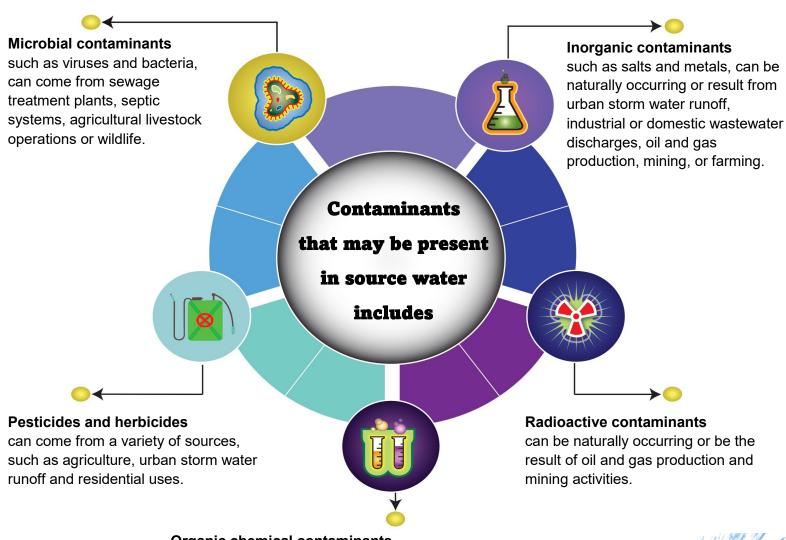


As a "Consecutive Water System," Howard County purchases water from Baltimore City and WSSC. If you live in the North Laurel area of Howard County, east of Interstate 95 and south of Patuxent Range Road, your water originates from WSSC in Laurel. If you live anywhere else in Howard County and are connected to the public water supply, your water originates from Baltimore City. Water quality analyses are performed at Howard County, Baltimore City and WSSC laboratories. The table inside this brochure shows the results of monitoring for the period of January 1, 2022 to December 31, 2022.



WHY WATER IS TESTED

All sources of drinking water, whether sourced from above ground or below, are subject to potential contamination by substances that are naturally occurring or manmade. These substances or contaminants can be microbes, inorganic or organic chemicals, and radioactive substances, resulting from the presence of animals or from human activity. All drinking water, including bottled drinking water, may be reasonably expected to contain at least small amounts of these contaminants. However, the presence of contaminants does not necessarily indicate that the water poses a health risk.



Organic chemical contaminants,

including synthetic and volatile organic chemicals, which are by-products of industrial processes and petroleum production, and can come from gas stations, urban storm water runoff and septic systems.

To ensure that tap water is safe to drink, the US Environmental Protection Agency (EPA) sets regulations that limit the number of certain contaminants in water provided by public water systems. Additionally, the US Food and Drug Administration (FDA) regulations set limits for contaminants in bottled water that must provide the same protection for public health. The Maryland Department of the Environment (MDE) has also completed a Source Water Assessment of the water supplies that serve Baltimore City and WSSC. The Source Water Assessment Program may be viewed on MDE's website https://mde.maryland.gov/programs/water/water supply/source water assessment program/pages/factsheet.aspx. For more information about drinking water contaminants and potential health effects, contact the EPA's Safe Drinking Water Hotline at 1-800-426-4791

Important Health Information PFAS / Cryptosporidium



PFAS – or per- and polyfluoroalkyl substances – refers to a large group of more than 4,000 human-made chemicals that have been used since the 1940s in a range of products, including



water-resistant





Cleaning products



Cookware





These uses of PFAS have led to PFAS entering our environment, where they have been measured by several states in soil, surface water, groundwater, and seafood. Some PFAS can last a long time in the environment and in the human body and can accumulate in the food chain.

Beginning in 2020, MDE initiated a PFAS monitoring program. PFOA and PFOS are two of the most prevalent PFAS compounds. Our water was tested for PFAS in 2022. Please see the table below for the levels of PFAS that were detected. In March 2023, EPA announced proposed Maximum Contaminant Levels (MCLs) of 4 ppt for PFOA and 4 ppt for PFOS, and a Group Hazard Index for four additional PFAS compounds. Future regulations would require additional monitoring as well as certain actions for systems above the MCLs. EPA will publish the final MCLs and requirements by the end of 2023 or beginning of 2024. Additional information about PFAS can be found on MDE's website: mde.maryland.gov/PublicHealth/Pages/PFAS-Landing-Page.aspx.

PFAS (PER- AND POLYFLUOROALKYL SUBSTANCES)

Contaminate	Proposed MCL	Proposed MCLG	Baltimore Ashburton Plant	Baltimore Montebello Plant	WSSC Patuxent Plant	Violation	Source of Contamination
	IVICE	020	Levels Detected	Levels Detected	Levels Detected	Baltimore/ WSSC	Contamination
PFOA ppt	4ppt	0	2.65	1.94	2.4	No	Man-made chemicals in a range of products
PFOS ppt	4ppt	0	3.29	1.94	2.6	No	Man-made chemicals in a range of products
PFBS ppt	Used to Calculate Hazard Index	Used to Calculate Hazard Index	2.28	1.81	<2.0	No	Man-made chemicals in a range of products
PFxS ppt	Used to Calculate Hazard Index	Used to Calculate Hazard Index	1.55	1.25	<2.0	No	Man-made chemicals in a range of products
PFNA ppt	1.0 Hazard Index	1.0 Hazard Index	<1.5	<1.5	<2.0	No	Man-made chemicals in a range of products
Genx/HFPO-DA	1.0 Hazard Index	1.0 Hazard Index	<1.0	<1.0	<2.0	No	Man-made chemicals in a range of products
*PFBS+ PFHxS	1.0 Hazard Index	1.0 Hazard Index	0.17	0.14		No	Man-made chemicals in a range of products

* Hazard Index (HI)

Hazard Index is used to evaluate the potential health risk from exposure to mixtures of chemicals. The chemicals of interest are: PFNA, PFHxS, PFBS and HFPO-DA ("Gen X chemicals"). The Hazard Index (HI) considers the toxicities of PFNA, PFHxS, PFBS and Gen X chemicals to determine if the combined levels pose a potential risk and require action from the Public Water System (PWS) based on a running annual average. A Hazard Index (HI) greater than 1.0 would be a violation of the proposed HI MCL. Currently, there is no required action for the hazard index until EPA finalizes the regulation.

Equation Hazard Index = ([GenXwater]) + ([PFBSwater]) + ([PFNAwater]) + ([PFHxSwater])
[10 ppt] [2000] ppt [10 ppt] [9.0 ppt]



Cryptosporidium

Cryptosporidium (crip-toe-spor-ID-ium) is a protozoan, single-celled parasite that lives in the intestines of animals and people. This organism is found in some surface water (lakes, reservoirs, rivers, etc.) and ground-water. Infection of healthy individuals by this organism can cause a gastrointestinal illness referred to as cryptosporidiosis, which may produce symptoms including diarrhea, headache, abdominal cramps, nausea, vomiting and low-grade fever. The symptoms usually last one to two weeks. However, for immuno-compromised people, the infection can continue and last for several months and a prolonged infection can prove fatal for this population as there are no effective medical treatments. Human transmission routes include ingestion of contaminated foods or drinking water through direct contact with fecal matter.

Baltimore City and WSSC monitor their raw water sources for the presence of Cryptosporidium using the latest available approved analytical methods. Disinfection and filtration are highly effective in removing Cryptosporidium, as is the use of ultraviolet (UV) as a secondary disinfection method. Baltimore City and WSSC's current monitoring results indicate that their water sources are not affected by Cryptosporidium.



Some people may be more vulnerable to contaminants in drinking water than the general population. Immuno-compromised persons, such as persons with cancer undergoing chemotherapy, persons who have undergone organ transplants, people with HIV/AIDS or other immune system disorders, some elderly, and infants can be particularly at risk from infections. These people should seek advice about drinking water from their health care providers. EPA/CDC guidelines on appropriate means to lessen the risk of infection by cryptosporidium and other microbiological contaminants are available from the Safe Drinking Water Hotline at 1-800-426-4791.





A water tower is a tall, elevated structure that is used to store and distribute water to a local community or area. Water towers typically consist of a large, cylindrical tank located at a specific elevation. The elevated height of the water tower is important for maintaining a consistent water pressure throughout the distribution system for potable water, even when demand fluctuates or when there are disruptions to the water supply. Additionally, water towers can also help regulate the flow of water in the system for fire protection.

Fun Fact
Did you know that Bethany Tank in Ellicott City is the tallest water tower in Howard County. Bethany Tank reaches 185 feet, seven feet taller than Busch Garden's Paniheon roller coaster.



FOR MORE INFORMATION

We want our valued customers to be informed about their water quality. If you have any questions about this report or your water quality, please contact Howard County's Bureau of Utilities at 410-313-4900.

Employees at our Bureau of Utilities work around the clock to provide top quality water to every tap. We ask that all our customers help us protect our water sources, which are the heart of our community, our way of life and our children's future. If you want to learn more about water quality and Maryland tributary, visit https://mde.maryland.gov/programs/water/Pages/index.aspx.





definition terms and abbreviations

Parts per million (ppm or Milligrams per liter (mg/l)) One part per million corresponds to one minute in two years or a single penny in \$10,000.	Non-Detects (ND)	Laboratory analysis indicates that the contaminant is not detectable by the analytical instrument used.
Parts per billion (ppb) or Micrograms per liter (ug/l)	One part per brillion corresponds to one minute in 2,000 years, or a single penny in \$10,000,000.	Locational running annual average (LRAA)	The average of analytical results for samples taken at a particular monitoring location during the previous four calendar quarters.
Parts per trillion (ppt) or Nanograms per liter	One part per trillion corresponds to one minute in 2,000,000 years, or a single penny in \$10,000,000,000.	Picocuries per liter (pCi/L)	Picocuries per liter is a measure of the radioactivity in water.
Parts per quadrillion (ppq) or Picograms per liter (picograms/l)	One part per quadrillion corresponds to one minute in 2,000,000,000 years or one penny in \$10,000,000,000,000.	Millirems per year (mrem/yr)	Measure of radiation absorbed by the body.
Nephelometric Turbidity Unit (NTU)	Nephelometric turbidity unit is a measure of the clarity of water. Turbidity in excess of 5 NTU is just noticeable to the average person.	Variances & Exemptions (V&E)	State or EPA permission not to meet an MCL or a treatment technique under certain conditions.
Maximum Contaminant Level Goal	The "Goal" (MCLG) is the level of a contaminant in drinking water below which there is no known or expected risk to health. MCLGs allow for a margin of safety.	PFAS compounds	perfluorooctane sulfonic acid (PFOS); perfluorooctanoic acid (PFOA); perfluorohexane sulfonic acid (PFHxS); perfluorononanoic acid (PFNA); GenX chemicals (hexafluoropropylene oxide (HFPO) dimer acid); and perfluorobutane sulfonic acid (PFBS)
Total Coliform E.coli	Indicator bacteria used to determine if contamination has occurred in a drinking water system.	Million Fibers per Liter (MFL)	Million fibers per liter is a measure of the presence of asbestos fibers that are longer than 10 micrometers.
Maximum Contaminant	The "Maximum Contaminant Level" (MCL) is the highest level of a contaminant that is allowed in drinking water. MCLs are set as close to the MCLGs as feasible using	Treatment Technique (TT)	A treatment technique is a required process intended to reduce the level of a contaminant in drinking water.

LEAD AND COPPER TESTING - HOWARD COUNTY

Lead can cause serious health problems, especially for pregnant women and young children. Lead in drinking water is primarily from materials and components associated with service lines and home plumbing. While the County's Bureau of Utilities is responsible for providing high quality drinking water and removing lead pipes, it cannot control the variety of materials used in plumbing components in your home. You share the responsibility for protecting yourself and your family from the lead in your home plumbing. You can take responsibility by identifying and removing lead materials within your home plumbing and taking steps to reduce your family's risk. Before drinking tap water, flush your pipes for several minutes by running your tap, taking a shower, doing laundry or a load of dishes. You can also use a filter certified by an American National Standards Institute accredited certifier to reduce lead in drinking water. If you are concerned about lead in your water and wish to have your water tested, contact the Bureau of Utilities at 410-313-4900. Information on lead in drinking water, testing methods and steps you can take to minimize exposure is available at http://www.epa.gov/safewater/lead.

Action Level

When water leaves the water treatment plant, lead and copper levels are below

Lead 15 ppb 3 ppb

Copper 1.3 ppm 0.13 ppm

Contaminant

the best available treatment technology.

Level

detection limits; however, lead and copper can be released when the water comes in contact with pipes and plumbing fixtures in homes and buildings that contain these elements. The EPA requires testing of the water distribution system for lead and copper at the tap. Howard County is required to sample 50 sites and of these 50 sites, 90 percent of the samples must have lead and copper levels less than the Action Level set by the EPA: 0.015 mg/l or 15 parts per billion for lead and 1.3 mg/l or 1.3 parts per million for copper. The results of the sampling in 2020 are shown above. Howard County's lead and copper levels are consistently below the Action Level set by the EPA. The next scheduled sampling for Lead and Copper will be performed during the summer of 2023. For more information about lead in drinking water: https://mde.maryland.gov/programs/water/water_supply/pages/pb_and_cu_rule.aspx

Source of Contamination

Corrosion of house plumbing

systems

90th Percentile Value

Water Quality 2022 Monitoring

Contaminant	Violation Y/N	Total Sample Collected	Total Coliform* Positive	E-coli** Positive	E-coli MCLG	Likely Source of Contamination
Microbiological Co	ntaminant	S				
Routine Samples	N	1806	16	0	0	Naturally present in the environment
Repeat Sample	N	48	0	0	0	Human and animal fecal waste

^{*}Coliform bacteria—naturally present in the environment **E-coli—pathogen from human and animal fecal waste

Volatile Orga	anic Chemicals	5				
Substance	MCLG	MCL	Range - Levels Detected	Highest Level Detected	Violation	Major Sources
Chlorine	MRDDLG = 4	MRDL = 4	0.4 - 0.5 ppm	0.5ppm	No	Water additive used to control microbes
HAA(5)	n/a	60ppb	20.1 - 55.5 ppb	36ppb	No	Byproduct of drinking water disinfection
Total THM's	n/a	80ppb	27 - 108.1 ppb	63ppb	No	Byproduct of drinking water disinfection
Violation	Туре	Violation Begin	Violation End	Violation Expl	anation	
CCR		07/01/2022	2022	report that inform	ns you about the risks from exp	drinking water customers, an annual quality of our drinking water and osure to contaminants detected in

Unregulated Contaminant Monitoring Rule 4

Every five years, under the 1996 Amendments to the Safe Drinking Water Act (SDWA), the EPA issues a list of contaminants that could be present in the public water systems around the country. This is called the Unregulated Contaminant Monitoring Rule (UCMR). Last year, Howard County participated in the fourth round of the latest revision UCMR. Information from this study can help develop regulatory decisions for any contaminants that reach a unsafe level of exposure in the public drinking water supply.

Contaminant	Violation Y/N	Highest Level Detected	Range	MCLG	MCL	Source of Contamination
UCMR4 Detected	Contamina	nts				
Manganese ug/L	N	0.72	ND — 1.7	n/a	n/a	Naturally present in the environment
HAA5 ug/L	N	22.98	5.3—54.17	n/a	n/a	By-product of drinking water disinfection
HAA6Br ug/L	N	17.74	4.37—55.29	n/a	n/a	By-product of drinking water disinfection
HAA9 ug/L	N	33.22	6.63—64.39	n/a	n/a	By-product of drinking water disinfection

Waivers

MDE has granted the City of Baltimore monitoring waivers for the following compounds: 2,3,7,8-TCDD (Dioxin), Endothall, Diquat, Glyphosphate, Asbestos and Cyanide.

TEST RESULTS – OUR SUPPLERS

		altimore Ci			WSS Supp				
	Ashburto	n Plant	Montebello F	Plant					
Contaminant Units	Violation Y/N	Level Detected	Violation Y/N	Level Detected	Violation Y/N	Level Detected	MCLG	MCL	Likely Source of Contamination
Radioactive	Contamir	ants					I		
Beta/photon emitters pCi/I				÷	N	4.9	0	50	Decay of natural and man-made deposits
Combined Radium pCi/l	N	1.6	0.2-	1.6	N	1.2	0	50	Erosion of natural deposits
Inorganic Co	ontamina	nts							
Arsenic ppb	N	<3	N	<3	N	ND	0	10	Erosion of natural deposits
Barium ppm	N	0.02	N	0.04	N	0.03	2	2	Discharge from drilling waste
Chlorine ppm	N	1.20	N	1.19	N	1.2	4	4	Water additive to disinfect supply
Fluoride ppm	N	0.86	Ν	1.00	Ν	0.7	4	4	Water additive that promotes strong teeth
Nitrate ppm	N	1.64	Z	1.78	N	1.5	0	10	Runoff from fertilizer use; leaching from septic tank, sewage; erosion of natural deposits
Microbiologic	cal Conta	minants							
Turbidity NTU	N	0.06	N	0.29	N	0.16	1.0	TT= Filtration	Soil runoff
Atrazine ppb	N	ND	N	0.31	N	ND	3	3	Runoff from herbicide use
Di(ethylhexyl) phthalate ppb	N	2.5	N	ND	N	ND	6	6	Man-made chemicals in a range of products
Additional Te	st Results	- From Ou	ır Suppliers	5					
Antimony ppb	N	ND	N	ND	N	ND	6	6	Discharge from petroleum refineries; fire retardants; ceramics; electronics; solder
Chromium ppb	N	ND	N	ND	N	ND	100	100	Discharge from steel and pulp mills; erosion of natural deposits
Mercury ppb	N	ND	N	ND	N	ND	2	2	Erosion of natural deposits; discharge from refineries and factories; runoff from land- fills; runoff from cropland

Additional Tes	st Results	- From Ou	r Suppliers						
Copper mg/l	N	ND	Z	ND	N	ND	1.3	AL=1.3	Corrosion of household plumbing systems; erosion of natural deposits
Toluene ppb	N	ND	Z	ND	Ν	ND	1000	1000	Discharge from petroleum factories
Lead ug/l	N	ND	N	ND	N	ND	0	AL=15	Corrosion of household plumbing systems: erosion of

For a complete listing please visit https://www.howardcountymd.gov/public-works/water-quality-report .

Having a fish aquarium is not just about adding beauty to your home or office, it's about creating a serene and captivating underwater world that offers relaxation, stress relief and a unique connection with nature. As you watch the graceful movements of the fish, listen to the calming sound of water and observe the vibrant colors of aquatic plants, you'll find yourself drawn into a mesmerizing and tranquil aquatic realm. The mesmerizing effect of an aquarium can help reduce stress, anxiety and even lower blood pressure. Here are some things you should know about your tap water that can help you start your aquarium.

quality-report.



natural deposits

			The state of the s	D 19 M
Washington Subur	ban Sanitary Comn	nission		
Contaminant/ Units	Yearly Average	Maximum	Minimum	
Alkalinity mg/L	76	104	37	
Chlorides mg/L	54	310	24	
Fluoride mg/L	0.7	0.8	0.6	
Hardness mg/L	141	199	69	
pH S.U.	7.4	7.6	7.2	
Nitrate mg/L	1.1	1.8	0.4	
Nitrite mg/L	n/d	n/d	n/d	
Sulfate mg/L	47	73	31.0	
Baltimore City Sup	pply			
Alkalinity mg/L	44	49	41	
Chlorides mg/L	44	47	43	
Fluoride mg/L	0.60	0.71	0.27	
Hardness mg/L	80	84	76	
pH S.U.	7.9	8.05	7.5	
Nitrate mg/L	1.40	1.64	1.08	
Nitrite mg/L	n/d	n/d	n/d	
Sulfate mg/L	12.9	13.8	12.0	
For a complete minera	als listing please visit htt	tps://www.howardcounty	ymd.gov/public-works/wate	er

Art Shapiro, PE, PMP Chief, Bureau of Utilities

A Note From Art Shapiro, Chief of The Bureau of Utilities

DEAR VALUED CUSTOMER,

Howard County residents, businesses and guests continue to enjoy the highest quality drinking water in the region. Our highly motivated and well-trained staff continuously monitor the County's water system and promptly respond to broken water mains and damaged service lines. At the Bureau of Utilities, our core responsibility is to proactively work each day to ensure critical water services are reliably provided 24/7. Our mission is to provide the highest quality of dependable drinking water to each of our valued customers. This is done in coordination with our regional water suppliers, the City of Baltimore and WSSC. The heightened national focus on the state of critical infrastructure is taken seriously by the County and our drinking water systems are expertly assessed for physical condition, proactively maintained to the highest standards and considered for efficient rehabilitation or replacement in our long-term capital improvement programming.

We hope you find this report informative and reassuring. If you have any questions or for more information, please do not hesitate to contact our Bureau of Utilities team at 410-313-4900 or visit our website: https://www.howardcountymd.gov/Departments/Public-Works/Bureau-Of-Utilities.



Howard County Government

Department of Public Works Bureau of Utilities 8250 and 8270 Old Montgomery Road Columbia, MD 21045



DPW advances the quality of life for the community by providing an exceptional level of public service

